




## CYLINDER LUMINAIRE FAMILY





## Platform of flat-back cylinder luminaires designed to provide uniformity in form and function

- Sleek design with superior performance
- Multiple mounting styles for any application
- Wide range of wattage/lumen outputs, luminaire sizes, and beam distributions
- Specification grade performance TIR optics
- Field interchangable optics within each fixture size to allow for changing environments







Precision aiming adjustment: 315° horizontal rotation and 90° vertical tilt; perfect for accent lighting



## AT A GLANCE

	CTL9050	CTL9051	CTL9052	CTL9053	CTL9054
WATTAGE	7W	9W	14W	20W	34W
LUMEN OUTPUT <sup>1</sup>	651Lm	1021Lm	1462Lm	2123Lm	3441Lm
DIMMING TYPE	INCANDESCENT, FORWARD PHASE				

1. Lumen values are approximate, see photometric test results

- Constructed of extruded and machined aluminum
- Single, high lumen output multi-chip LED array, available in 2700K, 3000K, 3500K and 4000K CCT; 90+ CRI
- Engineered TIR optics provide a smooth uniform beam, maximizing output and minimizing glare
- cETLus Certified to UL standards on base models; suitable for dry locations
- DLC Listed and complies with 2019 Title 24 Part 6 JA8 High Efficacy LED Light Source Requirements
- Fixtures are covered by ConTech's full five (5) year replacement guarantee after date of purchase













**CEILING MOUNT** 

FLEXIBLE CABLE

**MONO-POINT** 

TRACK MOUNT

## ORDERING INFORMATION

					-	
System	Wattage/Lumens	Mounting	Beam	Color Temp	Options	Finish
CTL <sup>2</sup> - ConTech HTL <sup>4</sup> - Halo LTL <sup>5</sup> - Lightolier NCTL - Nordic Tek Fixture includes 120V 2C/2N Adapter	9050 - 7W/651Lm 9051 - 9W/1021Lm 9052 - 14W/1462Lm 9053 - 20W/2123Lm 9054 - 34W/3441Lm	- Leave Blank for Track Mount Luminaires CM - Ceiling Mount FC* - Flexible Cable MP - Mono-Point	S <sup>6</sup> - Spot M <sup>7</sup> - Medium F - Flood WF - Wide Flood	90+ CRI 27C - 2700K 3C - 3000K 35C - 3500K 4C - 4000K	<b>D</b> - Dimming	<b>B</b> - Black <b>P</b> - White <b>S</b> - Silver

\* Consult factory for longer cable drops, up to 96" (8 ft) maximum

Black Flex Cable luminaire provided with Black Fabric Cord, White luminaire with White Fabric Cord and Silver luminaire with Gray Fabric Cord

For Luminaire Accessories (Snoots, Barn Doors, Lenses and Louvers), Accessory Holders and Replacement Optics, see Product Specification Sheets

<sup>2.</sup> Standard ConTech track luminaires (CTL Units) are cCSAus certified as-is for use with ConTech Lighting LT/LT2 Single Circuit/Two Circuit Track Systems and Luxbeam Track Systems, as well as Juno®3 Lighting Trac-Master™ Systems

By changing the prefix in the part number, ConTech can install inserts to make fixtures compatible with

<sup>3.</sup> Juno is a registered trademark of Juno Lighting

<sup>4.</sup> Halo is a registered trademark of Cooper Lighting

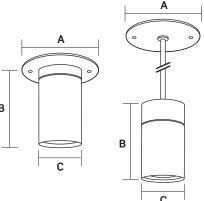
<sup>5.</sup> Lightolier is a registered trademark of Signify6. Spot Beam available only for CTL9050 Series

<sup>7.</sup> Medium Beam not available for CTL9050 Series



Platform of flat-back cylinder luminaires designed to provide uniformity in form and function

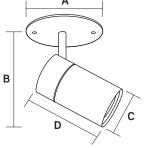


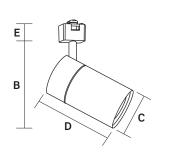




	Α	В	С	
CTL9050	4-3/4"	4-3/4"	2-3/8"	
CTL9051	4-3/4"	5-1/4"	2-3/4"	
CTL9052	4-3/4"	5-1/4"	2-3/4"	
CTL9053	4-3/4"	6-1/8"	3-3/16"	
CTL9054	4-3/4"	6-7/8"	3-15/16"	









	Α	B Min to Max	С	D	E
CTL9050	4-3/4"	3-11/32" to 5-1/8"	2-3/8"	4-3/4"	1"
CTL9051	4-3/4"	3-3/4" to 5-3/4"	2-3/4"	5-1/4"	1"
CTL9052	4-3/4"	3-3/4" to 5-3/4"	2-3/4"	5-1/4"	1"
CTL9053	4-3/4"	4-1/2" to 6-13/16"	3-3/16"	6-1/8"	1"
CTL9054	4-3/4"	5" to 7-7/8"	3-15/16"	6-7/8"	1"













