

INSTALLATION INSTRUCTIONS | CY9 Series 9-Inch Round Indoor/Outdoor Round Cylinders: Wiring Diagrams

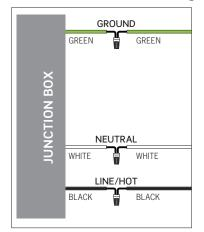
Note: Before attempting installation please refer to your local electrical code

WIRING DIAGRAMS

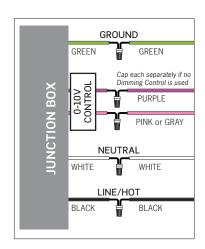
DIMMING OPTIONS

DIMMING OPTION: MVD **ELECTRICAL:** 120Vor 277V

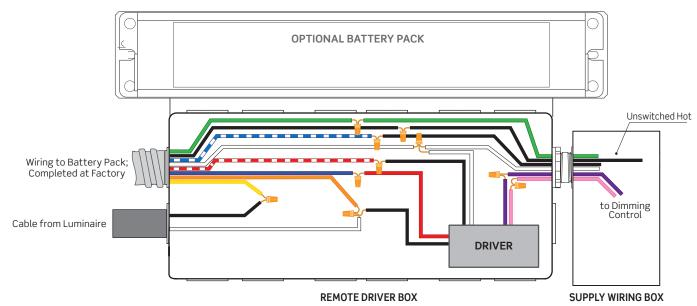
DIMMING: 120V Forward/Reverse Phase 120 - 277V 0 - 10V Dimming



DIMMING OPTION: MVD2 **ELECTRICAL:** 120V or 277V **DIMMING:** 0-10V



RDB REMOTE DRIVER OPTION



GROUND: Green to Green
UNSWITCHED HOT: Black to Black
SWITCHED HOT: Black to Blue/White
NEUTRAL: White to White

0-10V DIMMING CONTROL

(IF USING): Purple and Pink/Gray